

# SuperTorque 8Z

# **Genset Starting System**

Super High-Performance Battery + Integrated Charger System



### Solves Genset Starting Problems. Guaranteed.

Super powerful, safe NiZn battery - contains no lithium or hazardous materials. Air shippable! 10-year full warranty - say goodbye to regular battery replacements No sudden failure - unlike lead-acid, which typically fails suddenly and without warning More power, less space - 75% smaller than comparable lead-acid – including charger! Long life, no maintenance - cuts ongoing cost of truck rolls and electrolyte top-ups Sustainable - no hazardous materials; 96% lower lifetime GHG emissions than lead-acid Lowest total cost of ownership (TCO) - greater than 50% lower cost over ten years than lead-acid













# Solves genset starting problems for good

SENS SuperTorque 8Z Genset Starting System solves the #1 problem with emergency generators: **starting battery failure**. Unless lead-acid starting batteries on gensets are replaced every one to three years they fail suddenly, without warning. Even if replaced this often they sometimes explode.

Offering a full 10-year warranty, the heart of SuperTorque 8Z is the high performance nickel-zinc (NiZn) battery. Like other nickel-based batteries, NiZn is very stable and long-lived.

SuperTorque 8Z is also the sustainable choice. Lifetime GHG emissions from NiZn batteries in SuperTorque 8Z are 96% lower than for a comparable performance lead-acid battery.

Offering superb reliability, better than a 50% TCO advantage over lead-acid batteries and a vastly smaller environmental footprint, *SuperTorque 8Z* is the overwhelming best choice for genset starting energy storage.

### SuperTorque 8Z benefits

#### Long-life, super high-rate battery

Well proven in data center UPS, the super high-rate NiZn battery combines **phenomenal high-rate performance** with great **endurance**. The inherent advantage of NiZn technology is that battery voltage changes little with state of charge. Even at a low state of charge *SuperTorque 8Z* still delivers powerful starting performance. In contrast, voltage of lead-acid batteries quickly drops too low to crank an engine, leaving most of the lead-acid battery's capacity stranded in the battery.

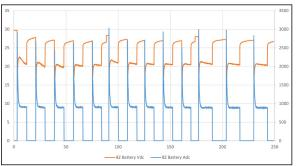


Chart of ONE SuperTorque 8Z cranking 70L diesel genset 13 times without recharge – still going strong at the end!

### **Embedded MicroGenius 2 charger**

Inside SuperTorque 8Z is a reliable SENS charger, optimized for NiZn charging. Factory installation means no separate charger installation or wiring. The charger accepts universal AC input (100-240 volts, 50 or 60 Hz) via either IEC 320 connector and cord or hardwired conduit.




### The clear sustainable choice

The SuperTorque 8Z NiZn battery results in 96% lower lifetime carbon emissions than lead-acid starting batteries. NiZn technology is much more energy efficient to manufacture, transport, and recycle than lead-acid. It weighs less. Its long service life retires the need for regular replacement. There is no periodic watering required. SuperTorque 8Z uses no hazardous materials. The on-board MicroGenius charger is up to 93% efficient, and consumes less than 3 watts at idle. SuperTorque 8Z is the most sustainable genset energy storage solution available.

NiZn 40KW Starter Battery Solution Lifetime Emmissions

"Lifetime" = 10-15 years





= 10 mature trees

Number of trees required to offset CO2 emissions from equivalent performance starting battery

**Lead Acid 40KW Starter Battery** 




## SuperTorque 8Z

#### More power in less space

A single 24-volt SuperTorque 8Z system, the size of **one** 12-volt 8D battery, replaces up to **four 8D** lead-acid starting batteries and a premium charger.





### **Sizing considerations**

The primary limit governing how big an engine one SuperTorque 8Z will start is depth of voltage drop during the initial  $\sim\!200$  milliseconds "locked rotor" condition at the beginning of the crank cycle. Most engine control computers (ECU) on 24V systems tolerate voltages down to 12 volts. Larger current draw at locked rotor reduces available voltage at the starter.

One 24-volt SuperTorque 8Z will crank diesel engines with two starters up to 70 liters displacement. The number of starters is relevant. For any given displacement engine, more starter motors typically means higher current during the locked rotor condition.

### SuperTorque 8Z TCO advantage

Lead-acid batteries require regular maintenace and replacement every 1-3 years. The table below illustrates the significant financial benefit of *SuperTorque 8Z's* much longer life.

	<b>SuperTorque 8Z</b> Single 8Z	Lead-acid Technology 4 Lead-acid 8D batteries + charger
Initial Costs (includes installation & commission)	\$8,500	\$6,900
Replace Batteries - Yr 2	\$0	\$2,100
Replace Batteries - Yr 4	\$0	\$2,100
Replace Batteries - Yr 6	\$0	\$2,100
Replace Batteries - Yr 8	\$0	\$2,100
10-yr Maintenance	\$0	\$2,500
10-yr Cost to Own	\$8,500	\$17,800
8Z Advantage	\$9,300	<b>52</b> %

#### Assumptions:

- 1. Lead-acid batteries modeled at \$275 each.
- 2. Labor for battery replacements based on \$125/hour, 2-person team, four hour job (\$1000 total).
- 3. Lead-acid battery maintenance includes check and water every six months. Assume 1 hour @ \$125/hr (\$250/year).
- 4. The Ni-Zn battery is maintenance-free. It requires no electrolyte check or top-up.



	Spec	cifications for SuperTorque 8Z						
AC input	VAC. Hz	90-265 VAC, 47-63 Hz. 24V: full charging current available above 170VAC input, 80% rated charging current 100-170VAC.						
AC Input	Protection	Supplementary overcurrent protection fuse, transient protected to EN 61000-4-5 level 4						
	Power factor & efficiency	PF > .95 typical; efficiency to 93%; meets CEC Title 20 Efficiency Regulations; standby AC draw < 3W						
DC alconolists	Volts	12V or 24V nominal with less than 30mV ripple						
DC charging output	Recharge rate	80Ah battery capacity, 15A charge current						
	Charging modes	NiZn-specific, multi-stage, non-adjustable						
	Current limit	Factory set at 100% of rating						
	Charging characteristic	t voltage, current limited; patented Dynamic Boost control						
	Line & load regulation	±0.5%						
	Battery temp. compensation	Standard						
Engine starting performance	Typical cranking current	2,700 amps at breakaway while maintaining battery terminal voltage above 12.0 volts. Rolling current is typically ~30% of breakaway (locked rotor) current.						
	Typical engine displacement per 8Z unit	70 liter per one 24-volt 8Z battery system. Actual performance depends on number of starters and installation configuration. Larger displacement engines use two or more 8Z systems connected in parallel.						
	Typical crank cycles	Depends on number of starters and their configuration. Typically more than four cranks of 15 seconds.						
	Redundancy	Combine 8Z units in parallel for increased starting performance and redundancy. Integrates seamlessly with Ber Battery Selectors for isolated redundancy.						
Status display	LEDs	Two multi-color front panel status LEDs						
Status display	Metering & status display	Optional. Battery voltage accurate to +1%; charger current to +1%; 20-character display of status & alarms.						
Alarms	Alarms	Factory set, field reconfigurable. Alarm functions announced on the J-1939 and Modbus ports and on the optional LCD. Any one of 20+ alarms or any combination of alarms is assignable to either Form C contact.						
	Alarms: Form C contacts	Two Form C contacts, each rated 30V, 2A resistive, assignable						
Networking	J-1939 communications	CAN 2.0 extended ID on RJ-45 port						
. tot ii o i tailig	Modbus communications	Optional Modbus RS-485 or TCP/IP on RJ-45 port						
	SENSbus	Proprietary bus for connection of paralleled chargers and SENS accessories						
Environmental	Operating temperature	-10C to +55C; charging 0C to +45C; storage -20C to +60C						
2vii ominemai	Humidity	5% to 95%, non-condensing						
	Altitude	Full specification 0 to13,000 ft (0 to 4000m)						
	Ingress protection	NEMA2/IP22						
	Vibration & shock resistance	Vib: Swept Sine (EN60068-2-6): 4G, 18-500 Hz, 3 axes. Random: 20-500Hz, .01G <sup>2</sup> /Hz. Shock: EN 60068-2-27 (15						
	Electrical transient	ANSI/IEEE C62.41 & EN 61000-4-12 on power terminals						
Regulatory	North America	C-UL Listed for US & Canada, UL 1973, category BBFX						
compliance		NFPA-70, NFPA-110						
compliance		FCC Part 15, Class B						
		Seismic: Rigid base mount; max S <sub>DS</sub> of 2.5G. IBC 2000-2021, Calif. BC 2007-2021						
		American Bureau of Shipping, type approved						
	European Union (CE), United	EMC: 2014/30/EU, UK 2016 (EN 61000-6-2 & EN 61000-6-4)						
	Kingdom (UKCA)	LVD/Safety: 2014/35/EU, UK 2016 (EN 60335-1 & EN 60335-2-29)						
		RoHS: 2015/863, UK 2012 (EN 63000)						
		Battery Directive: 2006/66/EC						
Construction	Housing/configuration	Rainproof aluminum enclosure with non-conductive top						
Construction	AC connections	Dual IEC 320 connectors provide paralleling capability. Locking cord with NEMA 5-15R plug provided.						
	DC connections	Standard: M8 threaded inserts for positive and negative. Optional: SAE battery terminal posts.						
	Alarms & comms connections	J-1939 and Modbus TCP/IP: RJ-45; Modbus RS-485 and Form C alarms: 28-16AWG terminal blocks						

### **How To Order SuperTorque 8Z**

Product Type	-	Output Volts	-	Battery Cap		Output Current	-	Alms & Comms	-	Mount	-	Terms	-	Config
8Z	-	24	-	В	-	15	-	В	-	1	-	1	-	00
A		B		<b>©</b>		D		E		<b>(</b>		G		H
Parameter			Cod	le	Value									


C				•			•		
	Parameter	Code	Value						
<b>(A)</b>	Product Family	8Z	SuperTorque 8Z						
B	Output Voltage	12 24	12V 24V						
©	Battery Capacity	B 9	80Ah 90Ah						
<b>(D)</b>	Charging Current	15	15A						
E	Interface & Communication Options	A B C	Base model; includes status LEDs and 2 ea. Form C alarm relays Base model + LCD + keypad control + RS-485 Modbus Base model + LCD + keypad control + RS-485 & TCP/IP Modbus						
<b>(7)</b>	Mounting	1 2	Standard, not for r With rigid mountin		ng				
G	Terminals	1 2	Threaded inserts for SAE battery termin		onnection	(M8)			
<b>H</b>	Configuration	00	Standard	·					

Order separately: Paralleling Kits (p/n 209665-20 end-to-end, 209665-21 side-to-side), Field Termination Kit (p/n 209665-22), Starter Cable Kits - 4/0awg - 1/2in ring lug to starter (6ft - p/n 209665-23, 10ft - p/n 209665-24, 15ft - p/n 209665-25)

### **Contact Information**

Sales 1.866.736.7872 • 303.678.7500 • Fax 303.678.7504 • info@sens-usa.com • www.sens-usa.com Stored Energy Systems, LLC 1840 Industrial Circle, Longmont, CO 80501 USA

SENS, Stored Energy Systems, the battery/rectifier logo, Dynamic Boost, HELIX and MicroGenius are trademarks of Stored Energy Systems LLC. This product covered by one or more patents: www.sens-usa.com/patents. © Stored Energy Systems, LLC 2022



89.0 lb (40.4 kg)











